

## Cambridge IGCSE<sup>™</sup>

	CANDIDATE NAME				
	CENTRE NUMBER		CANDIDATE NUMBER		
* 1 N 8 0 5	PHYSICS		0625/32		
8	Paper 3 Theory	(Core)	October/November 2021		
л Н			1 hour 15 minutes		
μ υ υ υ	You must answe	er on the question paper.			
л	No additional m	atorials are needed			

No additional materials are needed.

## **INSTRUCTIONS**

- Answer all questions. •
- Use a black or dark blue pen. You may use an HB pencil for any diagrams or graphs. •
- Write your name, centre number and candidate number in the boxes at the top of the page. •
- Write your answer to each question in the space provided.
- Do not use an erasable pen or correction fluid. •
- Do not write on any bar codes. •
- You may use a calculator. •
- You should show all your working and use appropriate units.
- Take the weight of 1.0 kg to be 10 N (acceleration of free fall =  $10 \text{ m/s}^2$ ).

## **INFORMATION**

- The total mark for this paper is 80. •
- The number of marks for each question or part question is shown in brackets []. •

1 A cyclist travels to a friend's house.

Fig. 1.1 shows the distance-time graph of the journey.

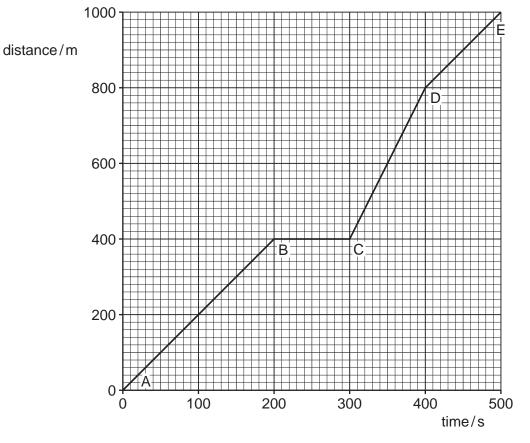


Fig. 1.1

(a) Determine the distance travelled by the cyclist between points C and E.

distance travelled = ..... m [2]

- (c) State the section, AB, BC, CD or DE, of the graph in which the speed of the cyclist is the fastest. Give a reason for your answer.

section of graph .....

(d) Calculate the average speed of the cyclist between points A and E. Include the unit in your answer.

average speed = ..... unit ..... [4]

[Total: 9]

**2** (a) A coin collector has 19 identical coins, as shown in Fig. 2.1.



Fig. 2.1

Fig. 2.2 shows one of the coins in the coin collector's hand.



Fig. 2.2

The coin collector wants to check the thickness of one coin. She has a 30 cm ruler.

Describe how she can use the 30 cm ruler to determine the thickness of one coin accurately.

You may include a diagram if you wish.

.....[3]

(b) The coin collector finds another coin. She thinks this coin is made of gold.

She performs an experiment to find the coin's density.

She obtains the following results:

mass of coin = 52.5 g

volume of coin =  $5.4 \, \text{cm}^3$ 

(i) Show that the density of this coin is about  $10 \text{ g/cm}^3$ .

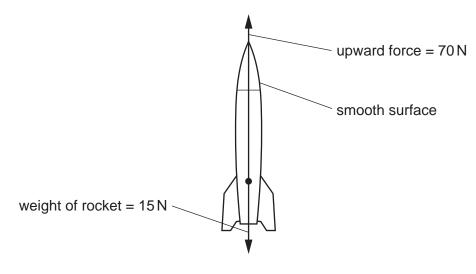
[3]

(ii) The density of liquid mercury is 13.6 g/cm<sup>3</sup>. State and explain whether the coin in (b)(i) floats on liquid mercury.

......[1]

[Total: 7]

**3** Fig. 3.1 shows the vertical forces acting on a toy rocket as it leaves the ground.





(a) Calculate the size of the resultant vertical force on the rocket.

4 (a) A teacher wants to measure the mass of a block of metal. She also wants to measure the length, width and height of the block.

Fig. 4.1 shows the block of metal.

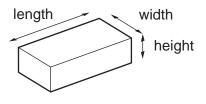


Fig. 4.1

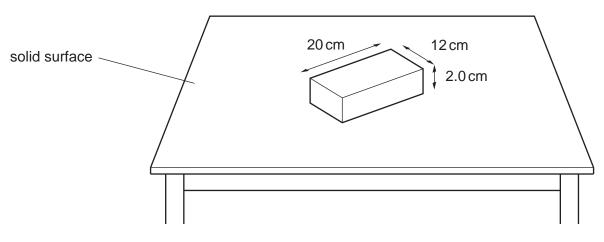
Complete each sentence using a word from the list.

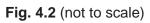
		balance	barometer	protractor	ruler	voltmeter	
	(i)	To find the mass of the metal block, the teacher uses a [					[1]
	(ii)	To measure the length, width and height of the metal block, she uses a					[1]
(b)	The	ne mass of the block is 5000 g.					

Calculate the weight of the block.

weight = ..... N [3]

(c) Fig. 4.2 shows another block of metal on a solid surface.





(i) Calculate the area of the block of metal in contact with the solid surface.

area = ..... cm<sup>2</sup> [1]

(ii) The weight of the block of metal in Fig. 4.2 is 60 N.

Calculate the pressure of the block of metal on the solid surface.

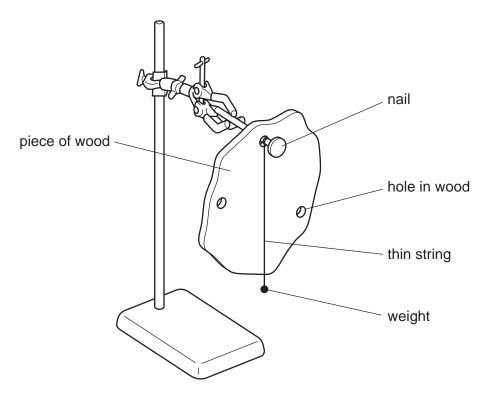
pressure =  $\dots$  N/cm<sup>2</sup> [3]

[Total: 9]

**5** (a) A student determines the centre of mass of a piece of wood. The wood is an irregular shape of constant thickness.

He suspends the piece of wood from a nail as shown in Fig. 5.1. The wood is able to swing freely.

The student suspends a weight on a thin string from the nail.





Describe how to determine the centre of mass of the piece of wood in Fig. 5.1. You may draw a diagram to help your answer.

(b) Fig. 5.2 shows a flat, symmetrical object. Indicate its centre of mass by drawing X in the correct position.


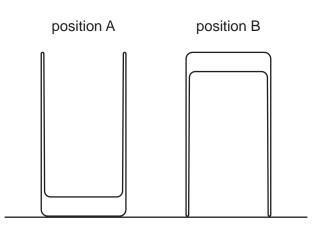


Fig. 5.2

(c) Fig. 5.3 shows a side view of a drinking-glass in two different positions, A and B.





State which position, A or B, is more stable. Explain your answer.

......[2]

[Total: 6]

6 (a) A girl has eight objects made of different materials.

The materials have different electrical and magnetic properties.

a piece of copper wirea sheet of aluminium foila glass rodan iron naila piece of cotton clotha wooden blocka plastic stripa paper bagComplete Table 6.1 by adding one object for each property. One is done for you.

Choose objects from the list. Each object may be used once, more than once or not at all.

Table 6	5.1
---------	-----

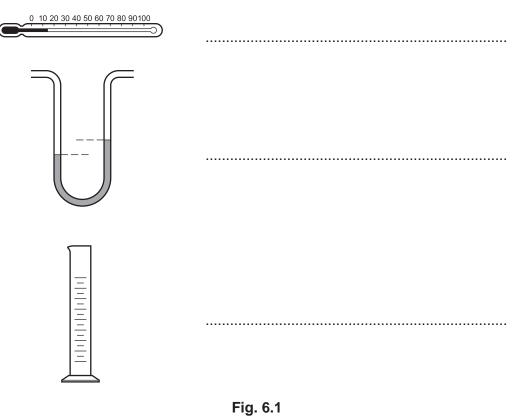
property	object
electrical conductor	
electrical insulator	
non-magnetic material	a wooden block
magnetic material	
can be charged by rubbing with a cloth	

[4]

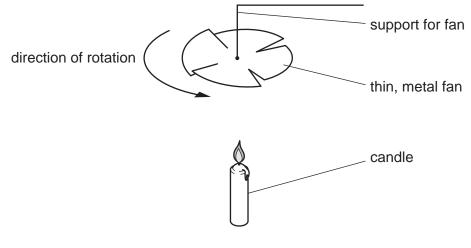
(b) Fig. 6.1 shows three measuring instruments.

Write the name of each measuring instrument next to its diagram.

The measuring instruments are **not** drawn to scale.



7 (a) Fig. 7.1 shows a candle underneath a thin, metal fan.





When the candle starts to burn, the fan starts to rotate around its support.

Explain what causes the fan to rotate.

.....[3]

(b) Fig. 7.2 shows a bimetallic strip. It is made of two metals, steel and copper, fastened together.

The bimetallic strip is straight when the temperature is 25 °C.

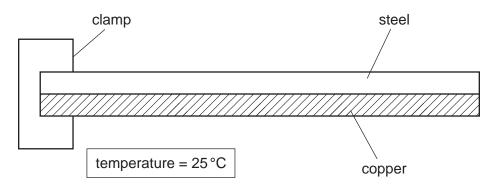




Fig. 7.3 shows the bimetallic strip when the temperature is 40 °C.

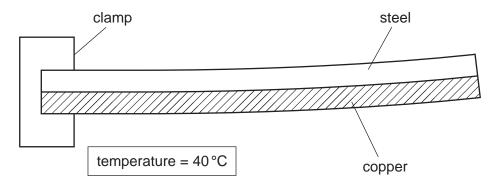


Fig. 7.3

(i) Draw the bimetallic strip when the temperature is 10 °C.

(ii) The bimetallic strip is used in a circuit, as shown in Fig. 7.4. The circuit is in a room.

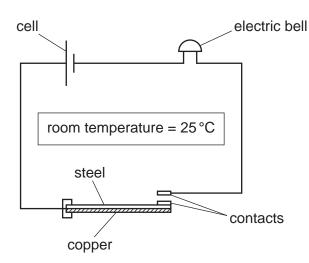


Fig. 7.4

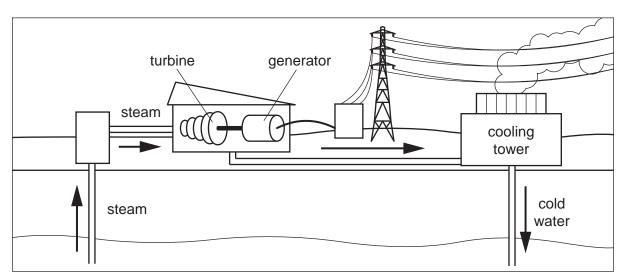
The room temperature is 25 °C.

State and explain any changes in the circuit as the temperature of the room rises above 40  $^{\circ}\text{C}.$ 

 	 	 	[2]

[Total: 6]

**8** Fig. 8.1 shows a simplified diagram of a geothermal power station.





(a) (i)	State the energy source for a geothermal power station			
(ii)	Complete the sentence about useful energy transfer in the power station.			
	The generator converts energy into energy into [2]			
(b) (i)	State <b>two</b> advantages of a geothermal power station compared to a coal-fired power station.			
	1			
	2			
	[2			
(ii)	State <b>one</b> disadvantage of using geothermal energy rather than coal in a power station.			
	[1]			
	[Total: 6]			

**9** (a) Fig. 9.1 shows a ray of light reflected by a plane mirror.

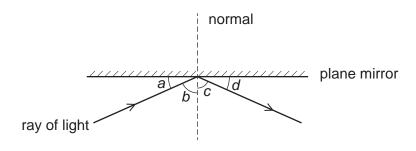


Fig. 9.1

- (b) Fig. 9.2 shows a road junction viewed from above. A plane mirror allows the drivers of the two cars A and B to see each other.

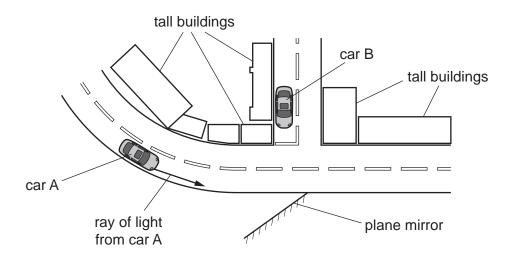




Fig. 9.2 shows a ray of light from car A travelling towards the plane mirror.

On Fig. 9.2, carefully continue this ray to show how the driver of car B can see car A.

[2]

[Total: 4]

**10** (a) Fig. 10.1 shows two resistors connected in series with a cell and three ammeters.

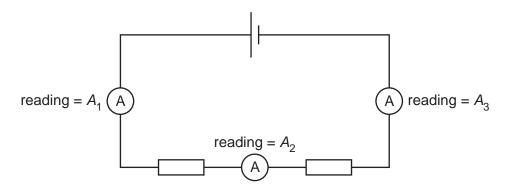


Fig. 10.1

(i) State the physical quantity that an ammeter measures.

......[1]

(ii) Indicate the correct statement about the readings  $A_1$ ,  $A_2$  and  $A_3$  on the ammeters in Fig. 10.1.

Tick **one** box.

$A_2$ is greater than $A_1$	
$A_2$ is less than $A_3$	
$A_1$ is equal to $A_3$	
$A_1$ is equal to $(A_2 + A_3)$	

[1]

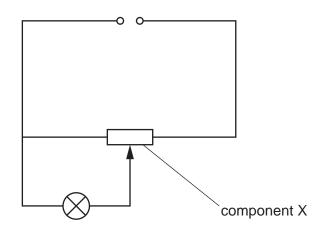
(b) (i) Draw a circuit diagram for a battery connected to two resistors in parallel.

[2]

(ii) State **one** advantage of connecting lamps in parallel.

......[1]

(c) Fig. 10.2 shows another circuit.





The circuit consists of a power supply, a lamp and component X.

- (i) Name component X in Fig. 10.2.
- (ii) Suggest **one** use of the circuit.
- ......[1]

(iii) Describe how to use component X and explain its effect on the circuit.

......[2]

[Total: 9]

**11** (a) Fig. 11.1 shows a magnet and a coil of wire connected to a galvanometer.

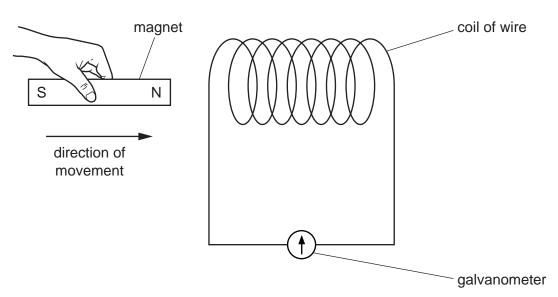


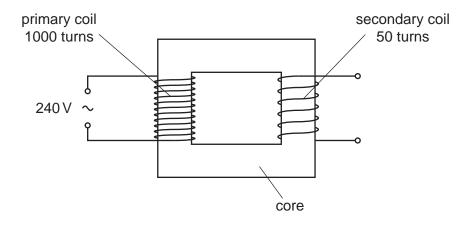
Fig. 11.1

A student slowly moves the magnet into the coil. The pointer on the galvanometer moves to the left. This deflection shows that an electromotive force (e.m.f.) is induced in the coil.

State three ways of increasing the size of the e.m.f. in the coil.

1	
2	2
3	3
-	[3]

(b) Fig. 11.2 shows a transformer.





(i) Name one material that is suitable for the core of the transformer.
[1]
(ii) The primary coil has 1000 turns and its input is 240 V a.c. The secondary coil has 50 turns.

Calculate the output voltage across the secondary coil.

output voltage = ..... V [3]

[Total: 7]

12	(a)	Sta	State which radioactive emission is:				
		(i)	the most penetrating	[1]			
		(ii)	the most ionising.	[1]			
	(b)	Exp	lain the meaning of the term isotope.				
				[2]			
	(c)	The	isotope iodine-131 is used in hospitals. A sample of iodine-131 is prepared for use.				
		The	half-life of iodine-131 is 8 days.				
		Det	ermine the fraction of iodine-131 remaining in the sample after 16 days.				

[Total: 6]

Permission to reproduce items where third-party owned material protected by copyright is included has been sought and cleared where possible. Every reasonable effort has been made by the publisher (UCLES) to trace copyright holders, but if any items requiring clearance have unwittingly been included, the publisher will be pleased to make amends at the earliest possible opportunity.

To avoid the issue of disclosure of answer-related information to candidates, all copyright acknowledgements are reproduced online in the Cambridge Assessment International Education Copyright Acknowledgements Booklet. This is produced for each series of examinations and is freely available to download at www.cambridgeinternational.org after the live examination series.

Cambridge Assessment International Education is part of the Cambridge Assessment Group. Cambridge Assessment is the brand name of the University of Cambridge Local Examinations Syndicate (UCLES), which itself is a department of the University of Cambridge.